ADB

ERD Working Paper ECONOMICS AND RESEARCH DEPARTMENT SERIES NO. 95

Can East Asia Weather a US Slowdown?

Cyn-Young Park

June 2007

Asian Development Bank

ERD Working Paper No. 95

CAN EAST ASIA WEATHER A US SLOWDOWN?

CYN-YOUNG PARK

JUNE 2007

Cyn-Young Park is Senior Economist in the Macroeconomics and Finance Research Division, Economics and Research Department, Asian Development Bank. The author is grateful for helpful comments from Frank Harrigan and wishes to acknowledge valuable assistance from Lea Sumulong for the simulation. All remaining errors are the author's.

Asian Development Bank 6 ADB Avenue, Mandaluyong City 1550 Metro Manila, Philippines www.adb.org/economics

©2007 by Asian Development Bank June 2007 ISSN 1655-5252

The views expressed in this paper are those of the author(s) and do not necessarily reflect the views or policies of the Asian Development Bank.

FOREWORD

The ERD Working Paper Series is a forum for ongoing and recently completed research and policy studies undertaken in the Asian Development Bank or on its behalf. The Series is a quick-disseminating, informal publication meant to stimulate discussion and elicit feedback. Papers published under this Series could subsequently be revised for publication as articles in professional journals or chapters in books.

CONTENTS

Abstra	act	vii	
I.	Introduction	1	
II.	Asia's External Dependency		
III.	Impact of a US Slowdown	3	
	A. Baseline ScenarioB. Three Alternative Scenarios of a US DownturnC. Simulation Results	3 3 6	
IV.	Concluding Remarks	10	
Apper	ndix	11	
Refere	ences	12	

ABSTRACT

The expected slowdown in the economy of the United States (US) has ignited increasing concerns over the short-term growth prospect of East Asia. Historically, a US slowdown has often been associated with a global slowdown. East Asia has been particularly vulnerable to slowing US growth, given its relatively high export reliance on the US market. During the last slump in 2001–2002, a drop in US imports immediately translated into falling exports, cuts in industrial production, and declining growth rates in East Asia. Using the Oxford Economics' Global Model, this paper examines the possible impacts on East Asia of a sharper and longer US slowdown than is currently anticipated by the Asian Development Bank in its Asian Development Outlook 2007. The results of the simulation exercises suggest that the impact of a US slowdown on its own would not significantly impact growth in East Asia. However, if a US slowdown instigates disorderly adjustments in international financial markets and spills over into the People's Republic of China, the remainder of East Asia would not be spared.

I. INTRODUCTION

A slowdown in the United States (US) in 2007 has become more of a fact than a conjecture. The US economy registered the lowest growth rate in 4 years in the first quarter at 1.3%, sparking increased concern over its 2007 growth prospects. A downturn in the US housing market, which has already dented US economic performance through declines in residential investment and construction activity, is expected to further the slowdown before it improves. Historically, a US slowdown has often been associated with a global slowdown. The US is by far the largest single economy in the world, accounting for nearly one third of global economic activity. A slowdown in the US economy could thus represent a significant downside risk to the global economy.

In the past, East Asia¹ has proven particularly vulnerable to slowing growth in the US economy given its relatively high export reliance on the US market. During the last slump in 2001–2002, US imports fell by a cumulative 4.2% and this fall was translated into falling exports, cuts in industrial production, and declining growth rates in East Asia. Although a sharp downturn in the US economy is not a part of the baseline scenario for the global economy presented in the *Asian Development Outlook (ADO) 2007* (ADB 2007), there is increasing concern about further weakness in the US economy and its potential impact on the East Asian economy.

Using the Oxford Economics' Global Model (the Oxford model) (see Appendix for the model description), this paper examines the possible impacts on East Asia of a sharper and longer US slowdown than is currently anticipated in the ADO 2007. Additional scenarios where a sharper US slowdown triggers an unwinding of global imbalances or a "hard" landing in the People's Republic of China (PRC) economy will also be considered. A deeper slowdown in the US economy could spark fear over the sustainability of large US current account deficits, thus leading to a sharp depreciation in the US dollar. Also, there are concerns about overheating in investments of the PRC. The PRC reported another strong growth in investment in the first quarter of 2007, with fixed asset investment rising about 25% from a year ago. Tightening measures intended to rein in booming asset demands in the PRC continue. Combined with this, if a sharper slowdown in the US instigates instability in global financial markets, a sudden shift in investors' sentiment may lead to a sharp reduction in the PRC investment.

The results of these exercises suggest that the impact of a US slowdown on its own would not significantly impact growth in East Asia. However, if a US slowdown instigates disorderly adjustments in international financial markets and spills over into the PRC, the remainder of East Asia would not be spared.

¹ Throughout this paper, East Asia refers to nine economies in East and Southeast Asia: People's Republic of China; Hong Kong, China; Indonesia; Korea; Malaysia; Philippines; Singapore; Taipei, China; and Thailand.

II. ASIA'S EXTERNAL DEPENDENCY

There is debate on whether East Asia is uncoupling from the US economy. Traditionally, East Asia has been viewed as a region that relies heavily on exports for growth. As an important corollary of this, the East Asian economy has been considered vulnerable to external demand shocks. However, despite a visible slowing in US growth in the second half of 2006, East Asia's exports remained robust. Some commentators have interpreted this as evidence that East Asia might be uncoupling from the US business cycle. This "uncoupling" thesis rests on the fact that countries in East Asia increasingly trade with each other and less with the US. Today, 40% of all goods leaving East Asia's ports are headed for other East Asian destinations. The US market now accounts for only 18% of East Asia's total exports, down from 24% just 5 years ago. Also, although the East Asian economy accounts only about 10% of world gross domestic product (GDP) in real US dollar terms (22% on a purchasing power parity basis), its share of incremental income in the global economy is growing rapidly. East Asia posted an average growth rate of 7.6% per year over the past 5 years, contributing nearly one fourth of global growth in the same period.

Yet despite its increasing share in world output, East Asia's economic size remains small relative to the US's 30.6% of world GDP, Japan's 14.0%, and European Union's (henceforth, G3 economies) 24.9%. East Asia's weight in global demand is also less than its weight in income, as it has continued to run large current account surpluses. While the G3 economies consume nearly as much as they produce, East Asia consumes only about 70% of what it produces. The great bulk of East Asia's products are being exported outside the region.

ADB (2007) presents evidence that East Asia is vulnerable to the global business cycle both structurally and cyclically. Sharing of production processes across East Asia has given strong momentum to regional economic and trade integration since the 1990s. But this regional integration is tied to the globalization of business networks. Growing intraregional trade is to a large extent being driven by back and forth shipments of intermediate goods that are eventually consumed outside the region. The world's major industrial countries continue to contribute the bulk of final demand from which much of East Asia's trade in intermediate goods is derived. More than 60% of East Asian exports are ultimately headed for the G3 economies, after tracking the ultimate destination of trade of intermediate goods.

Analysis of East Asian business cycles also yields some surprises. Growth in East Asian countries has become much more closely synchronized, and, increasingly, the ups and downs of growth in the PRC have moved in tandem with the rest of East Asia. But evidence of greater business cycle synchronization is not confined to the region. Cyclical comovements of output in East Asia and the G3 have also visibly strengthened since the 1997 Asian crisis. Finally, there is evidence of stronger, not weaker, sensitivity of cyclical movements of East Asian output to cyclicality of the G3 in the postcrisis period. The International Monetary Fund (IMF 2007) broadly corroborates the evidence presented in the ADO 2007.

Taken together, this evidence questions the "uncoupling thesis." Indeed, despite appearances to the contrary, it would seem that in the postcrisis period, East Asia has become more, not less sensitive, to the vicissitudes of movements in international demand, particularly in the G3. However, a question mark does exist over the economic (rather than statistical) significance of the underlying linkages. To examine these, the next section uses the Oxford model, to quantify and trace the impacts of a variety of "shocks" on East Asia.

III. IMPACT OF A US SLOWDOWN

A. Baseline Scenario

The baseline assumption is that US growth slows to an annual rate of 2.5% in 2007, down from 3.3% in 2006. The ongoing housing slump has already hurt growth by crimping residential investment and slowing business activity. Residential investment has fallen for the fifth consecutive quarter in the last quarter of 2006. Although the pace of decline in home prices has moderated, falling housing starts and building permits continue to set a downward trend in the housing sector. However, buoyant consumption demand underpinned by steady improvement in the job market provides a backdrop for a quick rebound. The baseline scenario projects the US economy to quickly recover, growing at 3.0% in 2008.

While it is clear that East Asia remains vulnerable to a severe slowing in the US economy, the baseline scenario has modest implications only. There are three reasons for this. First, the depth of the slowdown in the US economy is expected to be contained. So far, the housing market-led US slowdown has had limited spillovers elsewhere. Private consumption and business investment unrelated to construction demand in the US remain buoyant. With the US import demand being generally healthy, it also helps that East Asia has little industry exposure to the US housing sector. Second, both the Japanese and European economies are on a modest cyclical upturn. Together, they account for nearly 30% of total world GDP and represent more than one fourth of East Asia's total export market—much larger than the share of the US market. Although historically these economies were also seen generally sensitive to the US business cycle, their export reliance is far smaller than the East Asian economy. As long as these economies retain growth momentum, their domestic demand could provide a meaningful buffer for East Asian exports. Third, the baseline scenario embodies moderate accommodations in monetary and fiscal policies. For example, the baseline scenario already incorporates a nearly 100 basis point reduction in the US Federal Funds rate by the end of 2008. Timely and responsive policy actions may help mitigate adverse impacts of the slowing economy.

Against this backdrop, the outlook for East Asia remains brisk. As the pace of global expansion eases, growth is projected to ease to 7.5% in 2007, down from 8.1% in 2006 (ADB 2007). But growth of 7.5% would still be faster than the average annual growth of 6.5% over the last decade. While net exports' contribution to growth is expected to soften, strengthening domestic demand is expected to fill part of the gap. Little change is expected in 2008. This baseline outlook is consistent with the consensus assessment that a housing market-led slowdown in the US would be a relatively isolated domestic phenomenon with little complications for the rest of the world (see IMF 2007).

B. Three Alternative Scenarios of a US Downturn

The analysis in this section focuses on three alternative scenarios, each of which anticipates a sharper fall in US GDP growth compared with the baseline scenario. The first scenario (Scenario 1) considers a further decline in US consumption, which will amount to a 1 percentage point drop in GDP growth from the baseline scenario in 2007 and 2008. Scenario 1A and Scenario 1B provide a more explicit description of relevant downside risks associated with the sharper US slowdown. In Scenario 1A, the slower US growth triggers a dollar depreciation of 10% against all the currencies,

except Hong Kong, China where the currency is fixed. Finally, Scenario 1B considers the possibility that slower US growth acts as a drag on global investment, leading to a reduction in gross fixed investment by 10% over the baseline level in the PRC.

Figures 1a–c demonstrate the changes implied by these scenarios compared to the baseline. The first panel of Figure 1 shows that US growth rates fall by 1 percentage point from the baseline growth rates for two consecutive years. This implies that US growth slows to 1.5% in 2007 and 2.0% in 2008, compared with 2.5% and 3.0% respectively presented in the baseline scenario. The second panel shows that the US dollar depreciates by 10 percent. This one-step depreciation against all currencies leaves the effective exchange rate for the US dollar permanently lower than the baseline level by 10 percent. Likewise, the third panel illustrates a permanent reduction in the PRC investment by 10% compared to the baseline level. Scenario 1B is again a one-step adjustment in the level. In terms of growth rates, it is only a temporary shock and investment growth rates return to the baseline scenario values immediately after one year. For example, investment growth drops from the baseline growth rate in 2007 by nearly 12 percentage points, but from 2008 onward, growth resumes at the baseline pace. Figure 1a corresponds to Scenario 1. A combination of Figure 1a and 1b represents Scenario 1A, whereas Figure 1a and 1c together express Scenario 1B.

Scenario 1 envisions a sharper US slowdown than currently anticipated in the baseline scenario. While a sharper than anticipated slowdown may warrant more aggressive monetary and fiscal easing, there may not be enough room for these policies to deal with the slowdown globally this time around, as opposed to the last global downturn in 2001. First, persistently high oil prices continue to feed into underlying inflationary pressures, which may prevent affected countries from exercising expansionary monetary policy corresponding to a further slowdown. Second, fiscal expansion as well may not be easily accommodated, as many countries remain stretched in their fiscal balances and are now committed to long-term consolidation plans. The simulation exercise is therefore based on the assumption that there is no further change in domestic and international policies, global interest rates, and exchange rates beyond which are already embedded in the baseline scenario.

Scenario 1A considers an additional risk that a sharper US slowdown triggers dollar depreciation by motivating international investors to restructure their portfolios away from dollar assets. The US current account deficit reached \$856.7 billion in 2006, accounting for about 7% of GDP. As a result of steady rises in deficits, the US has now accumulated net foreign debt of about \$3 trillion at the end of 2006. This implies that the US economy must attract large capital inflows from the rest of the world to finance its deficit. A disorderly resolution of large US current account imbalances could lead to a sharp depreciation in the US dollar.

Scenario 1B imagines another case where a sharper US slowdown undermines investor confidence and adversely affects emerging Asian financial markets and investment. As seen in late February, trouble in the US stockmarket often triggers a broad sell-off in emerging Asian markets. Furthermore, previous studies find that there exists an important relationship between intraregional trade and foreign direct investment (FDI) flows (see ADB 2006 for a survey of these studies), suggesting that FDI flows to the region could be responsive to the prospect of the region's export growth. As a primary recipient of private equity investment including FDI flows, the PRC might experience a sharp fall in investment, potentially precipitating a "hard" landing in the PRC.

FIGURE 1 **S**CENARIOS

FIGURE 1A **US GDP** (IN US\$ BILLIONS)

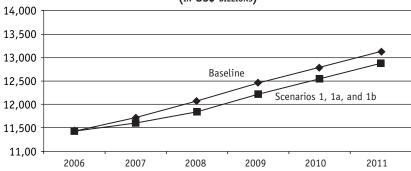


FIGURE 1B US DOLLAR



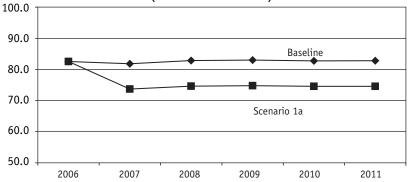
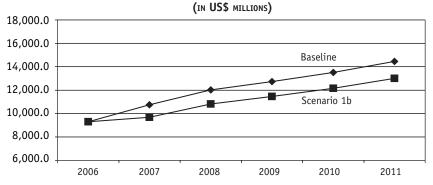


FIGURE 1c PRC GROSS FIXED INVESTMENT



C. Simulation Results

Table 1 summarizes the estimated effects of a 1 percentage point drop in US GDP growth on overall GDP along with its demand components, consumer prices, industrial production, employment, and current account balance for East Asia and East Asia excluding the PRC. The effects are shown as percentage point deviations from the baseline. For example, East Asian growth drops by a 0.5 percentage point, which can be translated into an annual growth rate of 7.0% in 2007 instead of 7.5% in the baseline projection. This amounts to an income loss of \$80.3 billion—about 0.4% of total GDP in East Asia—compared to the estimated GDP level for the first year in the baseline scenario.

The main transmission mechanism here is trade linkages (see Appendix for the detailed model mechanism). Slower US growth implies slower growth in exports and income for US trading partners. Reduced export earnings and income relative to the baseline level will then depress domestic consumption. This adverse income effect for the US trading partners can be further aggravated by the price effect. As domestic demand ends lower than the baseline level, excess supply will add downward pressure on domestic price levels from the baseline level. As a result, the inflation rate will fall under the baseline inflation rate, thus lifting real interest rates instantly higher relative to the baseline scenario. Higher real interest rates then curb domestic consumption and investment growth even more. In the absence of monetary and fiscal policy responses in East Asia, domestic demand growth will be further trimmed.

ADB (2005) finds that significant improvements in investment and capital accumulation are also often associated with strong export growth in East Asia. It further suggests that exports act as an important growth stimulator for the East Asian economy. Slower export growth often discourages domestic production, corporate spending, and hiring, thus leading to slower domestic demand and income growth. Slower investment growth also has long-term consequences, as a reduction in the capital stock relative to the baseline will lower potential output (again relative to the baseline). Where investment growth slows significantly vis-à-vis the baseline scenario and recovers only gradually due to country-specific rigidities, capital stocks could end much lower than the baseline level, thus having a lasting effect on productivity and potential growth.

In general, individual countries may take a different route in the return to long-term equilibrium, depending on the existing policy frameworks and structural rigidities. In some cases, a lack of central bank credibility may put an economy through high inflation during the adjustment process. In others, structural rigidities in the labor market may prolong the adjustment process until real wages drop to balance the market. Reflecting the country-specific assumptions regarding price, wage, and structural rigidities in the Oxford model, the impact on GDP growth will differ from one country to another.

In Scenario 1, a deceleration in US growth has non-negligible effects on a number of East Asian economies. East Asia's growth slows by 0.5 percentage point in 2007 and by a further 0.8 percentage point in 2008 in response to a 1 percentage point fall in US growth. The implied loss of income is significant, amounting to \$282.2 billion or 1.5% of East Asia's total GDP over 2 years. But underlying growth would remain comparatively robust and above 6% given the strong baseline projection.

The impact on East Asia's economic performance of slower US growth is significant, both directly through slowing US import growth and indirectly through the influence of the US slowdown

TABLE 1 SIMULATION RESULTS (IN PERCENTAGE POINT DEVIATIONS FROM BASELINE GROWTH RATES)

1 PPT FOR	Two Consecu	TIVE YEARS			
Asia				G	3
YEAR 1	YEAR 2	YEAR 1	YEAR 2	YEAR 1	YEAR 2
-0.45	-0.76	-0.42	-0.59	-0.56	-0.65
-0.14	-0.34	-0.23	-0.57	-0.63	-0.66
-0.31	-1.11	-0.34	-0.58	-0.74	-1.18
-1.42	-0.98	-0.97	-0.98	-0.62	-0.63
-1.08	-1.11	-0.81	-0.93	-1.06	-0.95
-0.03	-0.15	-0.01	-0.06	-0.03	-0.32
-0.51	-0.78	-0.57	-0.66	-0.54	-0.90
0.05	0.10	0.02	0.05	0.18	0.31
-0.18	-0.16	-0.11	-0.13	0.07	0.12
-10771.02	-12193.44	-2852.62	-4120.74	25401.97	49309.44
N IN ADDITIO	N TO SCENAR	10 1			
As	SIA	ASIA EXCL	UDING PRC	G	3
YEAR 1	YEAR 2	YEAR 1	YEAR 2	YEAR 1	YEAR 2
-1.85	-1.73	-2.19	-1.11	-0.86	-1.05
-0.36	-1.16	-0.67	-2.28	-1.28	-1.10
-1.17	-2.70	-1.35	-1.70	-0.88	-1.70
-4.08	-2.99	-3.52	-2.21	-0.40	-1.73
-2.09	-3.75	-1.61	-3.65	-2.51	-1.90
-0.66	-0.56	-0.85	-0.04	-0.25	-0.47
-2.11	-1.52	-3.36	-0.11	0.04	-1.35
0.13	0.28	0.07	0.14	0.24	0.46
-0.61	-0.35	-0.20	0.19	0.47	0.42
-3597.68	1759.43	3005.32	12720.23	154426.41	140742.72
PRC Gross	FIXED INVEST	MENT IN ADD	ITION TO SCEI	NARIO 1	
					i3
YEAR 1	YEAR 2	YEAR 1	YEAR 2	YEAR 1	YEAR 2
-3.42	-0.29	-0.81	-0.93	-0.61	-0.73
-0.69	-0.83	-0.43	-1.04	-0.63	-0.72
		-0.60	-1.00		-1.29
					-0.93
	-2.00				-1.12
					-0.36
					-1.05
					0.35
					0.08
14677.82	36285.79	-6387.18	-6277.31	19480.49	39479.63
	YEAR 1 -0.45 -0.14 -0.31 -1.42 -1.08 -0.03 -0.51 0.05 -0.18 -10771.02 N IN ADDITIO AS YEAR 1 -1.85 -0.36 -1.17 -4.08 -2.09 -0.66 -2.11 0.13 -0.61 -3597.68 PRC GROSS AS YEAR 1 -3.42 -0.69 -6.50 -1.99 -3.57 -0.27 -2.60 0.31 0.50	YEAR 1 YEAR 2 -0.45 -0.76 -0.14 -0.34 -0.31 -1.11 -1.42 -0.98 -1.08 -1.11 -0.03 -0.15 -0.51 -0.78 0.05 0.10 -0.18 -0.16 -10771.02 -12193.44 N IN ADDITION TO SCENARY ASIA YEAR 1 YEAR 2 -1.85 -1.73 -0.36 -1.16 -1.17 -2.70 -4.08 -2.99 -2.09 -3.75 -0.66 -0.56 -2.11 -1.52 0.13 0.28 -0.61 -0.35 -3597.68 1759.43 PRC GROSS FIXED INVEST ASIA YEAR 1 YEAR 2 -3.42 -0.29 -0.69 -0.83 -6.50 -0.51 -1.99 -0.90 -3.57 -2.00 -0.27 -0.78 -2.60 -1.59 0.31 0.16 0.50 0.80	YEAR 1 YEAR 2 YEAR 1 -0.45 -0.76 -0.42 -0.14 -0.34 -0.23 -0.31 -1.11 -0.34 -1.42 -0.98 -0.97 -1.08 -1.11 -0.81 -0.03 -0.15 -0.01 -0.51 -0.78 -0.57 0.05 0.10 0.02 -0.18 -0.16 -0.11 -10771.02 -12193.44 -2852.62 N IN ADDITION TO SCENARIO 1 ASIA EXCL YEAR 1 YEAR 2 YEAR 1 -1.85 -1.73 -2.19 -0.36 -1.16 -0.67 -1.17 -2.70 -1.35 -4.08 -2.99 -3.52 -2.09 -3.75 -1.61 -0.66 -0.56 -0.85 -2.11 -1.52 -3.36 0.13 0.28 0.07 -0.61 -0.35 -0.20 -3597.68 1759.43 3005.32	ASIA EXCLUDING PRC YEAR 1	YEAR 1

Note: PPT means percentage point; yoy means year-on-year, GDP means gross domestic product.

Source: Staff estimates using the Oxford model.

on other important markets for East Asia's exports. The estimated results also manifest empirical regularities that slowing exports lead to slower growth of industrial production and business investment. The level of investment and capital stocks will fall lower than the estimated levels in the baseline scenario over time, with the fall in investment tending to be most significant in PRC; Korea; Malaysia; Singapore; Taipei, China; and Thailand given their export dependence.²

Reflecting its relatively high exposure to external markets, a decline in East Asian export growth is more significant than that of other regions. East Asia's export growth declines by a cumulative 2.4 percentage points over 2 years, compared to a drop of 1.1 percentage points in the euro-zone economy. A reduction in US imports relative to the baseline was also transmitted directly as a decline in East Asia's trade surplus. The loss of the trade surpluses of these nine East Asian economies amounted to about \$10.8 billion in 2007 and another \$12.2 billion in 2008—about one third of the gains in US trade balance owing to a reduction in its imports. But in light of relatively healthy growth in Japan and the European countries, the reduction of East Asia's current account balance is still moderate and limited to only about 0.2% of GDP each year.

Strong growth momentum in East Asia's domestic demand, however, limits the severity of the overall impact. Consumption growth fell by 0.5 percentage point from the baseline over 2 years mainly due to a reduction in real income. Investment is hit more significantly, as its growth declined by 1.4 percentage points over 2 years from the baseline assumption. But, excluding the PRC where investment growth fell by 1.8 percentage point, the rest of the region suffers only a 0.9 percentage point drop in investment growth.

The relatively modest impact of a US slowdown is generally consistent with the earlier empirical results (see IMF 2007 for a survey). This is largely because most global economic models including the Oxford model focus on trade linkages as the main mechanism through which shocks are transmitted from one economy to another, and net exports are generally only a small component of GDP no matter how open an economy is.

But, conventional global economic models may miss or underestimate the working through other mechanisms. Recent studies (see ADB 2007, Kose et al. 2003, IMF 2007) have shown that global trade and financial linkages are strengthening over time, thus providing channels of increasingly rapid transmission for a global shock. In particular, increased global financial linkages appear to underpin the cross-country correlations of asset prices and related market sentiments. Past global recessions often witnessed significantly larger spillovers through reactions in global financial markets besides usual trade channels. Moreover, the impact of shocks can be amplified if they are concentrated in particular sectors. For example, a global slowdown in global durable investment, such as in 2001–2002, would likely hit the information technology industry, an activity in which countries in East Asia specialize. External disturbances may also impinge on domestic demand more directly by affecting consumer and investor confidence. In an increasingly integrated world, producers and investors share global product and financial markets, making them potentially susceptible to sentiments in other markets. Although the Oxford model incorporates global trade linkages with empirically calibrated short-term impulses through trade-related channels, it does not capture the behavioral effect through business and investor confidence.

² The estimated results for individual countries are not reported in this study due to space limitations, but are available upon request.

Scenario 1A and 1B explores the potential risks of a US slowdown affecting other economies more explicitly.³ First, in Scenario IA a weaker dollar implies a loss of competitiveness for US trading partners, which produces a more synchronized global downturn. Overall, the reduction in overall GDP growth amounts to 1.8 percentage points in 2007, compared to 0.5 in Scenario 1. Growth slows in 2008 by another 1.7 percentage points. In combination with the weaker global demand, stronger currencies in East Asia appear to exacerbate the price effect by restraining inflation further and thus pushing real interest rates even higher compared to Scenario 1. As a result, domestic consumption and investment growth falls by 1.5 and 3.9 percentage points, respectively, in the next 2 years relative to the baseline scenario. Although the trade surplus widens marginally in 2008 compared to the baseline, this mainly reflects a contraction in import growth due to weaker growth of domestic demand. Both industrial production and investment growth slow sharply, which bear potentially longer-term consequences on productivity and growth.

Second, investment is assumed to fall by 10% in the PRC over the baseline in Scenario 1B. However, with investment projected to grow more than 10% a year over the next 2 years in the baseline scenario, a 10% reduction in the 2007 level means that it is still higher than the 2006 level. Nevertheless, slower growth of PRC investment has significant ripple effects on the rest of East Asia. The PRC bears the direct impact of the slowdown with growth shaved by 5.6 percentage points in 2007. But, the rest of East Asia also sees its growth clipped by about 0.8 percentage point in 2007, followed by another 0.9 percentage point off in 2008. As rapid investment growth in the PRC has been an engine of growth for the region's trade, the external sector of the rest of East Asia suffers most significantly. Regional economies that export a bulk of capital goods to the PRC such as Hong Kong, China; Korea; and Taipei, China, appear to incur proportionally large losses in trade surpluses, thus contributing most to the total loss of \$12.7 billion (about \$6 billion each year) over 2 years borne by the rest of East Asia relative to the baseline. It is also noteworthy that Japan, which is a major supplier of capital goods for East Asia (but not included in East Asia in this paper) suffers a substantially large loss of \$7.4 billion in 2007, and an even bigger loss of \$10.2 billion in 2008.

In both Scenarios 1A and 1B, a loss of real income vis-à-vis the current baseline is substantially larger than Scenario 1 of a 1 percentage point drop in US growth alone. In all cases, however, overall economic impacts exhibit diverse patterns across affected trading partners depending on the specifics of an individual economy, including its exposure to the US or the PRC markets; differences in price and income elasticities of export and import; and relative sizes of income effects at home and abroad. For instance in Scenario 1A, a broader global slowdown accompanied by a weaker dollar appear to have more significant effect on PRC; Hong Kong, China; Korea; Singapore; Taipei, China; and Thailand, given their high export dependency. In Scenario 1B, economies that are exposed to the PRC market appear to suffer a significant reduction in trade surpluses as mentioned above. Overall, the speed of economic adjustment will also depend on various country-specific factors, including differences in initial conditions and economic structures.

³ The relative sizes of the impacts are not directly comparable between the two scenarios, given the different nature of these shocks. But in both cases, the magnitude of these shocks falls between one standard deviation and two standard deviations of their respective variables, indicating the probability of each of these risks materializing may be similar. For example in Scenario 1A, one standard deviation of the dollar index against weighted global currencies over the last decade was about 7%. Thus, a 10% change in the dollar exchange rate is a shock of the magnitude greater than one standard deviation but smaller than two standard deviations.

IV. CONCLUDING REMARKS

East Asian growth is set to slow to a more moderate pace against the backdrop of a US slowdown. But the East Asian economy is expected to continue a still healthy expansion by historic standards, if the US slowdown remains orderly with limited spillovers into the rest of the world. The Oxford model estimates suggest that growth in East Asia would be clipped by about 0.5 and 0.8 percentage point off from the currently projected growth rates in 2007 and 2008, respectively, in response to a 1 percentage point cut in US growth.

However, the simulation results also warn against complacency. The influence of the US economy on the rest of the world remains significant and there are risks of potential spillovers from a sharper US slowdown to the rest of the world. Downside risks are real and particularly relevant against the backdrop of persistently large current account imbalances in the PRC and the US. Often in the past, slower growth proved to be a harbinger of something worse, prompting a recession and related financial instability. Given its undisputed signaling role in the global financial system, any shockwave emanating from the US market could be particularly threatening to the region's financial stability and growth. At the same time, there are indications that the East Asian economy has become more sensitive to cyclical fluctuations of the global economy (see ADB 2007). Greater trade and financial linkages both within the region and with the rest of the world suggest that potential spillovers from a sharper US slowdown and its resonance through the rest of the world could be more significant now than in the past. The simulation results generally confirm that in case of any spillovers, the impact on the East Asian economy of the same magnitude of a US slowdown could be much more serious.

Ability to sustain domestic demand growth by promoting economic efficiency and flexibility remains a key to keeping growth momentum against falling external demand. The simulation results suggest that economies that are more agile and flexible in both product and factor markets quickly recover and minimize the longer-term consequences. Flexibility in the exchange rate regime is another important factor to consider in insulating the economies from external shocks. Efforts to improve economic agility and structural flexibility can only be made against sound macroeconomic management at all times. Initial conditions and economic structures exert significant influence on the initial impact of a shock and the following adjustment process. For example, the current cyclical position of an economy relative to its potential growth rate may either offset or amplify the initial impulses of a shock. In this sense, a stable macroeconomic environment of low inflation and prudent fiscal management also allows room for more accommodative policies to minimize the pain of necessary economic adjustments to an external shock.

APPENDIX

The Oxford Economics' Global Model (the Oxford model) is a multi-country multi-region macroeconometric model of the world economy that is designed to capture channels of international transmission of a shock through trade and investment flows as well as relationships with other key economic variables, such as GDP, employment, inflation, interest rates, and exchange rates. The Oxford model is, therefore, well suited for the analysis of economic consequences of scenarios including changes in monetary and fiscal policies in the international context.

The Oxford model is structured in a way that, while it exhibits "Keynesian" dynamics that stems from price rigidities in the short to medium term, its long-run properties are "neo-classical", which means that the long-run equilibrium is ultimately bound by supply factors.

A simulation of a fall in GDP of 1 percentage point sustained over 2 years in the scenarios presented here is based on the assumption that a fall in private consumption (a main component of final demand) is the direct cause of the GDP decrease. It should be emphasized that the results of a growth simulation depend critically on the assumption regarding how the change in GDP has been made. A reduction in GDP arising from the demand side would yield very different results compared with those when the reduction is the product of a supply side shock, which is in principal more permanent in nature.

Also like most other macroeconometric models, embedded in the Oxford model are such channels of international transmission of a shock as trade and investment flows. When there is a shock, key nominal variables including inflation, interest rates, wages, and exchange rates will change to restore balance between demand and supply both at the national and global levels. Just as external shocks affect domestic economic activity and prices, the related adjustments in an individual economy will transmit to other countries through trade and investment linkages until balance is restored both domestically and internationally. In this adjustment process, however, differences in the degree of nominal rigidities and the credibility of monetary authorities, as presented in the parameters of these price reaction functions, determine how long it will take to stabilize inflation and return to a long-run equilibrium growth rate.

The Oxford model comprises 44 country models including 20 emerging market countries together with six trading blocs. The country models are fully integrated through trade, prices, interest rates, and exchange rates. Individual country models are identical in basic theoretical structure, but cross-country differences are reflected in different estimated parameter values, which are meant to characterize idiosyncrasies of an individual country.

The structure of individual country models is based on the income expenditure accounting framework. Consumption is a function of real income, real financial wealth, real interest rates, and inflation. Investment behavior is based on Tobin's q theory, according to which the investment rate is determined by its opportunity cost, after taking significant adjustment costs into account. However, on the supply side, each of these economies behaves like a one-sector economy under Cobb-Douglas technology (with a constant rate of total factor productivity growth) using two factor inputs (labor and capital). Firms are assumed to set prices given output and the capital stock, but the labor market is imperfectly competitive. Output cycles move around a deterministic trend, where the level of potential output corresponds to a natural rate of unemployment. Inflation is a monetary phenomenon in the long run. The Oxford model embodies a vertical Phillips curve in the long run, while inflation is controlled by endogenized monetary policy. Central banks are assumed to generate credible and effective inflation targets that determine the nominal trends and also the embedded equations. The model converges to a long-run equilibrium that is determined by a natural growth rate based on productivity and population growth.

The Oxford model solves each block of simultaneous equations using an iterative procedure to ensure consistency across blocks until the full system has converged. For trade links, the model operates a trade matrix based on weighted trade partner imports to drive demand for a country's exports instead of bilateral

trade relationships. There are also interest rates, exchange rates, risk premia, and asset price linkages identified in the model. Commodity prices, including crude oil prices, are determined by aggregate global supply and demand.

Finally, due caution is necessary when interpreting the simulation results. Most macroeconomic models, including the Oxford model here, often fall short of explaining the full account of potential economic impacts, given the complexity of transmission mechanisms. At play could be many other factors, which are not fully incorporated in a macroeconomic model.

REFERENCES

- Asian Development Bank. 2005. "Export or Domestic Demand-led Growth in Developing Asia?" In Asian Development Outlook 2005. Hong Kong, China: Oxford University Press for the Asian Development Bank.
- _____. 2006. "Routes for Asia's Trade." In Asian Development Outlook 2006. Hong Kong, China: Oxford University Press for the Asian Development Bank.
- __. 2007. "Uncoupling Asia: Myth and Reality." In Asian Development Outlook 2007. Hong Kong, China: Oxford University Press for the Asian Development Bank.
- International Monetary Fund. 2007. "Decoupling the Train? Spillovers and Cycles in the Global Economy." In World Economic Outlook 2007. Washington, DC.
- Kose, M., E. Prasad, and M. Terrones. 2003. "How Does Globalization Affect the Synchronization of Business Cycles? The American Economic Review 93(2):57-62.

PUBLICATIONS FROM THE ECONOMICS AND RESEARCH DEPARTMENT

ERD WORKING PAPER SERIES (WPS) (Published in-house; Available through ADB Office of External Relations; Free of Charge)

No. 1	Capitalizing on Globalization		the Neoclassical Growth Model
No. 2	—Barry Eichengreen, January 2002 Policy-based Lending and Poverty Reduction:	No. 20	—Jesus Felipe and John McCombie, August 2002 Modernization and Son Preference in People's
110. 2	An Overview of Processes, Assessment	110. 20	Republic of China
	and Options		-Robin Burgess and Juzhong Zhuang, September
	—Richard Bolt and Manabu Fujimura, January	No. 91	The Debe Agende and Development, A View from
No. 3	2002 The Automotive Supply Chain: Global Trends	No. 21	The Doha Agenda and Development: A View from the Uruguay Round
	and Asian Perspectives		—J. Michael Finger, September 2002
	—Francisco Veloso and Rajiv Kumar, January 2002	No. 22	Conceptual Issues in the Role of Education
No. 4	International Competitiveness of Asian Firms:		Decentralization in Promoting Effective Schooling in
	An Analytical Framework —Rajiv Kumar and Doren Chadee, February 2002		Asian Developing Countries —Jere R. Behrman, Anil B. Deolalikar, and Lee-
No. 5	The International Competitiveness of Asian		Ying Son, September 2002
	Economies in the Apparel Commodity Chain	No. 23	Promoting Effective Schooling through Education
N. C	—Gary Gereffi, February 2002		Decentralization in Bangladesh, Indonesia, and
No. 6	Monetary and Financial Cooperation in East Asia—The Chiang Mai Initiative and Beyond		Philippines —Jere R. Behrman, Anil B. Deolalikar, and Lee-
	—Pradumna B. Rana, February 2002		Ying Son, September 2002
No. 7	Probing Beneath Cross-national Averages: Poverty,	No. 24	Financial Opening under the WTO Agreement in
	Inequality, and Growth in the Philippines		Selected Asian Countries: Progress and Issues
	—Arsenio M. Balisacan and Ernesto M. Pernia, March 2002	No. 25	—Yun-Hwan Kim, September 2002 Revisiting Growth and Poverty Reduction in
No. 8	Poverty, Growth, and Inequality in Thailand	110. 20	Indonesia: What Do Subnational Data Show?
	—Anil B. Deolalikar, April 2002		—Arsenio M. Balisacan, Ernesto M. Pernia,
No. 9	Microfinance in Northeast Thailand: Who Benefits	No. 96	and Abuzar Asra, October 2002
	and How Much? —Brett E. Coleman, April 2002	No. 26	Causes of the 1997 Asian Financial Crisis: What Can an Early Warning System Model Tell Us?
No. 10	Poverty Reduction and the Role of Institutions in		—Juzhong Zhuang and J. Malcolm Dowling,
	Developing Asia		October 2002
	—Anil B. Deolalikar, Alex B. Brilliantes, Jr.,	No. 27	Digital Divide: Determinants and Policies with
	Raghav Gaiha, Ernesto M. Pernia, Mary Racelis with the assistance of Marita Concepcion Castro-		Special Reference to Asia —M. G. Quibria, Shamsun N. Ahmed, Ted
	Guevara, Liza L. Lim, Pilipinas F. Quising, May		Tschang, and Mari-Len Reyes-Macasaquit, October
37 44	2002		2002
No. 11	The European Social Model: Lessons for Developing Countries	No. 28	Regional Cooperation in Asia: Long-term Progress, Recent Retrogression, and the Way Forward
	—Assar Lindbeck, May 2002		—Ramgopal Agarwala and Brahm Prakash,
No. 12	Costs and Benefits of a Common Currency for		October 2002
	ASEAN	No. 29	How can Cambodia, Lao PDR, Myanmar, and Viet
No. 13	—Srinivasa Madhur, May 2002 Monetary Cooperation in East Asia: A Survey		Nam Cope with Revenue Lost Due to AFTA Tariff Reductions?
110. 15	—Raul Fabella, May 2002		-Kanokpan Lao-Araya, November 2002
No. 14	Toward A Political Economy Approach	No. 30	Asian Regionalism and Its Effects on Trade in the
	to Policy-based Lending		1980s and 1990s
No. 15	—George Abonyi, May 2002 A Framework for Establishing Priorities in a		—Ramon Clarete, Christopher Edmonds, and Jessica Seddon Wallack, November 2002
110. 10	Country Poverty Reduction Strategy	No. 31	New Economy and the Effects of Industrial
	—Ron Duncan and Steve Pollard, June 2002		Structures on International Equity Market
No. 16	The Role of Infrastructure in Land-use Dynamics		Correlations
	and Rice Production in Viet Nam's Mekong River Delta		—Cyn-Young Park and Jaejoon Woo, December 2002
	—Christopher Edmonds, July 2002	No. 32	Leading Indicators of Business Cycles in Malaysia
No. 17	Effect of Decentralization Strategy on		and the Philippines
	Macroeconomic Stability in Thailand		—Wenda Zhang and Juzhong Zhuang, December
No. 18	—Kanokpan Lao-Araya, August 2002 Poverty and Patterns of Growth	No. 33	2002 Technological Spillovers from Foreign Direct
110. 10	—Rana Hasan and M. G. Quibria, August 2002	110. 00	Investment—A Survey
No. 19	Why are Some Countries Richer than Others?		—Emma Xiaoqin Fan, December 2002
	A Reassessment of Mankiw-Romer-Weil's Test of		

- No. 34 Economic Openness and Regional Development in the Philippines
 —Ernesto M. Pernia and Pilipinas F. Quising, January 2003
- No. 35 Bond Market Development in East Asia: Issues and Challenges —Raul Fabella and Srinivasa Madhur, January 2003
- No. 36 Environment Statistics in Central Asia: Progress and Prospects

 —Robert Ballance and Bishnu D. Pant, March
- No. 37 Electricity Demand in the People's Republic of China: Investment Requirement and Environmental Impact —Bo Q. Lin, March 2003
- No. 38 Foreign Direct Investment in Developing Asia: Trends, Effects, and Likely Issues for the Forthcoming WTO Negotiations —Douglas H. Brooks, Emma Xiaoqin Fan, and Lea R. Sumulong, April 2003
- No. 39 The Political Economy of Good Governance for Poverty Alleviation Policies —Narayan Lakshman, April 2003
- No. 40 The Puzzle of Social Capital A Critical Review —M. G. Quibria, May 2003
- No. 41 Industrial Structure, Technical Change, and the Role of Government in Development of the Electronics and Information Industry in Taipei, China

 —Yeo Lin, May 2003
- No. 42 Economic Growth and Poverty Reduction in Viet Nam
 —Arsenio M. Balisacan, Ernesto M. Pernia, and Gemma Esther B. Estrada, June 2003
- No. 43 Why Has Income Inequality in Thailand Increased? An Analysis Using 1975-1998 Surveys —Taizo Motonishi, June 2003
- No. 44 Welfare Impacts of Electricity Generation Sector Reform in the Philippines —Natsuko Toba, June 2003
- No. 45 A Review of Commitment Savings Products in Developing Countries
 —Nava Ashraf, Nathalie Gons, Dean S. Karlan, and Wesley Yin, July 2003
- No. 46 Local Government Finance, Private Resources, and Local Credit Markets in Asia —Roberto de Vera and Yun-Hwan Kim, October 2003
- No. 47 Excess Investment and Efficiency Loss During Reforms: The Case of Provincial-level Fixed-Asset Investment in People's Republic of China —Duo Qin and Haiyan Song, October 2003
- No. 48 Is Export-led Growth Passe? Implications for Developing Asia
 Jesus Felipe, December 2003
- No. 49 Changing Bank Lending Behavior and Corporate Financing in Asia—Some Research Issues —Emma Xiaoqin Fan and Akiko Terada-Hagiwara, December 2003
- No. 50 Is People's Republic of China's Rising Services Sector Leading to Cost Disease? —Duo Qin. March 2004
- No. 51 Poverty Estimates in India: Some Key Issues
 —Savita Sharma, May 2004
- No. 52 Restructuring and Regulatory Reform in the Power Sector: Review of Experience and Issues —Peter Choynowski, May 2004
- No. 53 Competitiveness, Income Distribution, and Growth in the Philippines: What Does the Long-run Evidence Show?

 —Jesus Felipe and Grace C. Sipin, June 2004

- No. 54 Practices of Poverty Measurement and Poverty Profile of Bangladesh —Faizuddin Ahmed, August 2004
- No. 55 Experience of Asian Asset Management
 Companies: Do They Increase Moral Hazard?
 —Evidence from Thailand
 —Akiko Terada-Hagiwara and Gloria Pasadilla,
 September 2004
- No. 56 Viet Nam: Foreign Direct Investment and Postcrisis Regional Integration

 —Vittorio Leproux and Douglas H. Brooks, September 2004
- No. 57 Practices of Poverty Measurement and Poverty Profile of Nepal —Devendra Chhetry, September 2004
- No. 58 Monetary Poverty Estimates in Sri Lanka: Selected Issues
 —Neranjana Gunetilleke and Dinushka Senanayake, October 2004
- No. 59 Labor Market Distortions, Rural-Urban Inequality, and the Opening of People's Republic of China's Economy

 —Thomas Hertel and Fan Zhai, November 2004
- No. 60 Measuring Competitiveness in the World's Smallest Economies: Introducing the SSMECI —Ganeshan Wignaraja and David Joiner, November 2004
- No. 61 Foreign Exchange Reserves, Exchange Rate Regimes, and Monetary Policy: Issues in Asia —Akiko Terada-Hagiwara, January 2005
- No. 62 A Small Macroeconometric Model of the Philippine Economy
 —Geoffrey Ducanes, Marie Anne Cagas, Duo Qin, Pilipinas Quising, and Nedelyn Magtibay-Ramos, January 2005
- No. 63 Developing the Market for Local Currency Bonds by Foreign Issuers: Lessons from Asia —Tobias Hoschka, February 2005
- No. 64 Empirical Assessment of Sustainability and Feasibility of Government Debt: The Philippines Case
 —Duo Qin, Marie Anne Cagas, Geoffrey Ducanes, Nedelyn Magtibay-Ramos, and Pilipinas Quising, February 2005
- No. 65 Poverty and Foreign Aid Evidence from Cross-Country Data —Abuzar Asra, Gemma Estrada, Yangseom Kim, and M. G. Quibria, March 2005
- No. 66 Measuring Efficiency of Macro Systems: An Application to Millennium Development Goal Attainment
 - —Ajay Tandon, March 2005
- No. 67 Banks and Corporate Debt Market Development
 —Paul Dickie and Emma Xiaoqin Fan, April 2005
- No. 68 Local Currency Financing—The Next Frontier for MDBs?
 —Tobias C. Hoschka, April 2005
- No. 69 Export or Domestic-Led Growth in Asia?

 —Jesus Felipe and Joseph Lim, May 2005
- No. 70 Policy Reform in Viet Nam and the Asian Development Bank's State-owned Enterprise Reform and Corporate Governance Program Loan —George Abonyi, August 2005
- No. 71 Policy Reform in Thailand and the Asian Development Bank's Agricultural Sector Program Loan
- -George Abonyi, September 2005

 No. 72 Can the Poor Benefit from the Doha Agenda? The Case of Indonesia
 - —Douglas H. Brooks and Guntur Sugiyarto, October 2005
- No. 73 Impacts of the Doha Development Agenda on People's Republic of China: The Role of Complementary Education Reforms

No. 74	—Fan Zhai and Thomas Hertel, October 2005 Growth and Trade Horizons for Asia: Long-term Forecasts for Regional Integration —David Roland-Holst, Jean-Pierre Verbiest, and Fan Zhai, November 2005	No. 85	Macroeconomic Effects of Fiscal Policies: Empirical Evidence from Bangladesh, People's Republic of China, Indonesia, and Philippines — Geoffrey Ducanes, Marie Anne Cagas, Duo Qin, Pilipinas Quising, and Mohammad Abdur
No. 75	Macroeconomic Impact of HIV/AIDS in the Asian and Pacific Region —Ajay Tandon, November 2005	No. 86	Razzaque, November 2006 Economic Growth, Technological Change, and Patterns of Food and Agricultural Trade in Asia
No. 76	Policy Reform in Indonesia and the Asian Development Bank's Financial Sector Governance Reforms Program Loan	No. 87	— Thomas W. Hertel, Carlos E. Ludena, and Alla Golub, November 2006 Expanding Access to Basic Services in Asia and the
No. 77	—George Abonyi, December 2005 Dynamics of Manufacturing Competitiveness in South Asia: ANalysis through Export Data	NI - 00	Pacific Region: Public-Private Partnerships for Poverty Reduction — Adrian T. P. Panggabean, November 2006
No. 78	—Hans-Peter Brunner and Massimiliano Calì, December 2005 Trade Facilitation	No. 88	Income Volatility and Social Protection in Developing Asia —Vandana Sipahimalani-Rao, November 2006
110. 10	—Teruo Ujiie, January 2006	No. 89	Rules of Origin: Conceptual Explorations and
No. 79	An Assessment of Cross-country Fiscal		Lessons from the Generalized System of
	Consolidation		Preferences
	—Bruno Carrasco and Seung Mo Choi,		—Teruo Ujiie, December 2006
	February 2006	No. 90	Asia's Imprint on Global Commodity Markets
No. 80	Central Asia: Mapping Future Prospects to 2015	37 04	—Cyn-Young Park and Fan Zhai, December 2006
	—Malcolm Dowling and Ganeshan Wignaraja,	No. 91	Infrastructure as a Catalyst for Regional
No. 81	April 2006		Integration, Growth, and Economic Convergence:
No. 61	A Small Macroeconometric Model of the People's Republic of China		Scenario Analysis for Asia —David Roland-Holst, December 2006
	—Duo Qin, Marie Anne Cagas, Geoffrey Ducanes,	No. 92	Measuring Underemployment: Establishing the
	Nedelyn Magtibay-Ramos, Pilipinas Quising, Xin-	140. 52	Cut-off Point
	Hua He, Rui Liu, and Shi-Guo Liu, June 2006		—Guntur Sugiyarto, March 2007
No. 82	Institutions and Policies for Growth and Poverty	No. 93	An Analysis of the Philippine Business Process
	Reduction: The Role of Private Sector Development		Outsourcing Industry
	—Rana Hasan, Devashish Mitra, and Mehmet		—Nedelyn Magtibay-Ramos, Gemma Estrada, and
	Ulubasoglu, July 2006		Jesus Felipe, March 2007
No. 83	Preferential Trade Agreements in Asia:	No. 94	Theory and Practice in the Choice of Social
	Alternative Scenarios of "Hub and Spoke"		Discount Rate for Cost–Benefit Analysis: A Survey
N 07	—Fan Zhai, October 2006		Juzhong Zhuang, Zhihong Liang, Tun Lin, and
No. 84	Income Disparity and Economic Growth: Evidence	NI. 0"	Franklin De Guzman, May 2007
	from People's Republic of China	No. 95	Can East Asia Weather a US Slowdown?
	— Duo Qin, Marie Anne Cagas, Geoffrey Ducanes,		—Cyn-Young Park, June 2007
	Xinhua He, Rui Liu, and Shiguo Liu, October 2006		

ERD TECHNICAL NOTE SERIES (TNS) (Published in-house; Available through ADB Office of External Relations; Free of Charge)

No. 1	Contingency Calculations for Environmental	No. 8	Testing Savings Product Innovations Using an
	Impacts with Unknown Monetary Values		Experimental Methodology
	—David Dole, February 2002		—Nava Ashraf, Dean S. Karlan, and Wesley Yin,
No. 2	Integrating Risk into ADB's Economic Analysis		November 2003
	of Projects	No. 9	Setting User Charges for Public Services: Policies
	—Nigel Rayner, Anneli Lagman-Martin,		and Practice at the Asian Development Bank
	and Keith Ward, June 2002		—David Dole, December 2003
No. 3	Measuring Willingness to Pay for Electricity	No. 10	Beyond Cost Recovery: Setting User Charges for
	—Peter Choynowski, July 2002		Financial, Economic, and Social Goals
No. 4	Economic Issues in the Design and Analysis of a		—David Dole and Ian Bartlett, January 2004
	Wastewater Treatment Project	No. 11	Shadow Exchange Rates for Project Economic
	—David Dole, July 2002		Analysis: Toward Improving Practice at the Asian
No. 5	An Analysis and Case Study of the Role of		Development Bank
	Environmental Economics at the Asian		—Anneli Lagman-Martin, February 2004
	Development Bank	No. 12	Improving the Relevance and Feasibility of
	—David Dole and Piya Abeygunawardena,		Agriculture and Rural Development Operational
	September 2002		Designs: How Economic Analyses Can Help
No. 6	Economic Analysis of Health Projects: A Case Study		—Richard Bolt, September 2005
	in Cambodia	No. 13	Assessing the Use of Project Distribution and
	—Erik Bloom and Peter Choynowski, May 2003		Poverty Impact Analyses at the Asian Development
No. 7	Strengthening the Economic Analysis of Natural		Bank
	Resource Management Projects		—Franklin D. De Guzman, October 2005
	—Keith Ward, September 2003	No. 14	Assessing Aid for a Sector Development Plan:
			Economic Analysis of a Sector Loan
			—David Dole, November 2005

- Debt Management Analysis of Nepal's Public Debt No. 15 —Sungsup Ra, Changyong Rhee, and Joon-Ho Hahm, December 2005
- Evaluating Microfinance Program Innovation with No. 16 Randomized Control Trials: An Example from Group Versus Individual Lending -Xavier Giné, Tomoko Harigaya,Dean Karlan, and Binh T. Nguyen, March 2006
- No. 17 Setting User Charges for Urban Water Supply: A Case Study of the Metropolitan Cebu Water District in the Philippines —David Dole and Edna Balucan, June 2006
- Forecasting Inflation and GDP Growth: Automatic No. 18 Leading Indicator (ALI) Method versus Macro Econometric Structural Models (MESMs) -Marie Anne Cagas, Geoffrey Ducanes, Nedelyn

SARS: Economic Impacts and Implications

—Emma Xiaoqin Fan, May 2003

- Magtibay-Ramos, Duo Qin and Pilipinas Quising,
- No. 19 Willingness-to-Pay and Design of Water Supply and Sanitation Projects: A Case Study -Herath Gunatilake, Jui-Chen Yang, Subhrendu Pattanayak, and Caroline van den Berg, December 2006
- Tourism for Pro-Poor and Sutainable Growth: No. 20 Economic Analysis of ADB Tourism Projects —Tun Lin and Franklin D. De Guzman, January 2007
- Critical Issues of Fiscal Decentralization No. 21 —Norio Usui, February 2007
- No. 22 Pro-Poor Growth: Concepts and Measures -Hyun H. Son, June 2007

ERD POLICY BRIEF SERIES (PBS)

No. 11

No. 15

(Published in-house; Available through ADB Office of External Relations; Free of charge)

- No. 1 Is Growth Good Enough for the Poor? No. 16 Emerging Tax Issues: Implications of Globalization —Ernesto M. Pernia, October 2001 and Technology No. 2 India's Economic Reforms -Kanokpan Lao Araya, May 2003 What Has Been Accomplished? No. 17 Pro-Poor Growth: What is It and Why is It What Remains to Be Done? Important? —Arvind Panagariya, November 2001 —Ernesto M. Pernia, May 2003 Unequal Benefits of Growth in Viet Nam No. 3 No. 18 Public-Private Partnership for Competitiveness -Indu Bhushan, Erik Bloom, and Nguyen Minh —Jesus Felipe, June 2003 Thang, January 2002 No. 19 Reviving Asian Economic Growth Requires Further No. 4 Is Volatility Built into Today's World Economy? Reforms —J. Malcolm Dowling and J.P. Verbiest, —Ifzal Ali, June 2003 February 2002 No. 20 The Millennium Development Goals and Poverty: No. 5 What Else Besides Growth Matters to Poverty Are We Counting the World's Poor Right? Reduction? Philippines -M. G. Quibria, July 2003 —Arsenio M. Balisacan and Ernesto M. Pernia, No. 21 Trade and Poverty: What are the Connections? February 2002 —Douglas H. Brooks, July 2003 No. 6 Achieving the Twin Objectives of Efficiency and No. 22 Adapting Education to the Global Economy Equity: Contracting Health Services in Cambodia -Olivier Dupriez, September 2003 —Indu Bhushan, Sheryl Keller, and Brad Schwartz, Avian Flu: An Economic Assessment for Selected No. 23 March 2002 Developing Countries in Asia Causes of the 1997 Asian Financial Crisis: What -Jean-Pierre Verbiest and Charissa Castillo, No. 7 Can an Early Warning System Model Tell Us? March 2004 —Juzhong Zhuang and Malcolm Dowling, No. 25 Purchasing Power Parities and the International June 2002 Comparison Program in a Globalized World The Role of Preferential Trading Arrangements No. 8 —Bishnu Pant, March 2004 in Asia A Note on Dual/Multiple Exchange Rates No. 26 —Christopher Edmonds and Jean-Pierre Verbiest, —Emma Xiaoqin Fan, May 2004 July 2002No. 27 Inclusive Growth for Sustainable Poverty Reduction No. 9 The Doha Round: A Development Perspective in Developing Asia: The Enabling Role of —Jean-Pierre Verbiest, Jeffrey Liang, and Lea Infrastructure Development Sumulong, July 2002 —Ifzal Ali and Xianbin Yao, May 2004 Is Economic Openness Good for Regional No. 28 No. 10 Development and Poverty Reduction? The Implications for 2004-2005 Philippines
 - Higher Oil Prices: Asian Perspectives and —Cyn-Young Park, June 2004 No. 29 Accelerating Agriculture and Rural Development for
 - -E. M. Pernia and Pilipinas Quising, October Inclusive Growth: Policy Implications for Implications of a US Dollar Depreciation for Asian Developing Asia —Richard Bolt, July 2004 Developing Countries
- –Emma Fan, July 2002 No. 30 Living with Higher Interest Rates: Is Asia Ready? No. 12 Dangers of Deflation —Cyn-Young Park, August 2004
- —D. Brooks and Pilipinas Quising, December 2002 No. 31 Reserve Accumulation, Sterilization, and Policy Infrastructure and Poverty Reduction-No. 13 What is the Connection? —Akiko Terada-Hagiwara, October 2004
- –Ifzal Ali and Ernesto Pernia, January 2003 No. 32 The Primacy of Reforms in the Emergence of People's Republic of China and India No. 14 Infrastructure and Poverty Reduction-Making Markets Work for the Poor —Ifzal Ali and Emma Xiaoqin Fan, November —Xianbin Yao, May 2003 2004

- No. 33 Population Health and Foreign Direct Investment:
 Does Poor Health Signal Poor Government
 Effectiveness?
 —Ajay Tandon, January 2005
- No. 34 Financing Infrastructure Development: Asian Developing Countries Need to Tap Bond Markets More Rigorously

 —Yun-Hwan Kim. February 2005
- No. 35 Attaining Millennium Development Goals in Health: Isn't Economic Growth Enough? —Ajay Tandon, March 2005
- No. 36 Instilling Credit Culture in State-owned Banks— Experience from Lao PDR—Robert Boumphrey, Paul Dickie, and Samiuela Tukuafu, April 2005
- No. 37 Coping with Global Imbalances and Asian Currencies
 —Cyn-Young Park, May 2005
- No. 38 Asia's Long-term Growth and Integration:
 Reaching beyond Trade Policy Barriers
 —Douglas H. Brooks, David Roland-Holst, and Fan Zhai, September 2005
- No. 39 Competition Policy and Development —Douglas H. Brooks, October 2005
- No. 40 Highlighting Poverty as Vulnerability: The 2005 Earthquake in Pakistan

- —Rana Hasan and Ajay Tandon, October 2005
- No. 41 Conceptualizing and Measuring Poverty as Vulnerability: Does It Make a Difference? —Ajay Tandon and Rana Hasan, October 2005
- No. 42 Potential Economic Impact of an Avian Flu Pandemic on Asia —Erik Bloom, Vincent de Wit, and Mary Jane Carangal-San Jose, November 2005
- No. 43 Creating Better and More Jobs in Indonesia: A
 Blueprint for Policy Action
 —Guntur Sugiyarto, December 2005
- No. 44 The Challenge of Job Creation in Asia
 —Jesus Felipe and Rana Hasan, April 2006
- No. 45 International Payments Imbalances
 —Jesus Felipe, Frank Harrigan, and Aashish
 Mehta, April 2006
- No. 46 Improving Primary Enrollment Rates among the Poor
 —Ajay Tandon, August 2006
- No. 47 Inclusiveness of Economic Growth in the People's Republic of China: What Do Population Health Outcomes Tell Us?

 —Ajay Tandon and Juzhong Zhuang, January
- No. 48 Pro-Poor to Inclusive Growth: Asian Prescriptions $-Ifzal\ Ali,\ May\ 2007$

SPECIAL STUDIES, COMPLIMENTARY

(Available through ADB Office of External Relations)

- Improving Domestic Resource Mobilization Through Financial Development: Overview September 1985
- Improving Domestic Resource Mobilization Through Financial Development: Bangladesh July 1986
- 3. Improving Domestic Resource Mobilization Through Financial Development: Sri Lanka April 1987
- Improving Domestic Resource Mobilization Through Financial Development: India December 1987
- Financing Public Sector Development Expenditure in Selected Countries: Overview January 1988
- 6. Study of Selected Industries: A Brief Report April 1988
- Financing Public Sector Development Expenditure in Selected Countries: Bangladesh June 1988
- 8. Financing Public Sector Development Expenditure in Selected Countries: India *June 1988*
- 9. Financing Public Sector Development Expenditure in Selected Countries: Indonesia *June 1988*
- Financing Public Sector Development Expenditure in Selected Countries: Nepal June 1988
- Financing Public Sector Development Expenditure in Selected Countries: Pakistan June 1988
- 12. Financing Public Sector Development Expenditure in Selected Countries: Philippines June~1988
- in Selected Countries: Philippines *June 1988*13. Financing Public Sector Development Expenditure
- in Selected Countries: Thailand *June 1988*14. Towards Regional Cooperation in South Asia:
 ADB/EWC Symposium on Regional Cooperation
- in South Asia February 1988
 15. Evaluating Rice Market Intervention Policies:
 Some Asian Examples April 1988
- Improving Domestic Resource Mobilization Through Financial Development: Nepal November 1988
- 17. Foreign Trade Barriers and Export Growth September 1988
- The Role of Small and Medium-Scale Industries in the Industrial Development of the Philippines April 1989

- The Role of Small and Medium-Scale Manufacturing Industries in Industrial Development: The Experience of Selected Asian Countries January 1990
- National Accounts of Vanuatu, 1983-1987 January 1990
- 21. National Accounts of Western Samoa, 1984-1986 February 1990
- 22. Human Resource Policy and Economic Development: Selected Country Studies *July 1990*
- 23. Export Finance: Some Asian Examples September 1990
- National Accounts of the Cook Islands, 1982-1986
 September 1990
- Framework for the Economic and Financial Appraisal of Urban Development Sector Projects January 1994
- Framework and Criteria for the Appraisal and Socioeconomic Justification of Education Projects January 1994
- 27. Investing in Asia 1997 (Co-published with OECD)
- The Future of Asia in the World Economy 1998 (Copublished with OECD)
- Financial Liberalisation in Asia: Analysis and Prospects 1999 (Co-published with OECD)
- 30. Sustainable Recovery in Asia: Mobilizing Resources for Development 2000 (Co-published with OECD)
- 31. Technology and Poverty Reduction in Asia and the Pacific 2001 (Co-published with OECD)
- 32. Asia and Europe 2002 (Co-published with OECD)
- 33. Economic Analysis: Retrospective 2003
- 34. Economic Analysis: Retrospective: 2003 Update 2004
- 35. Development Indicators Reference Manual: Concepts and Definitions 2004
- 35. Investment Climate and Productivity Studies
 Philippines: Moving Toward a Better Investment Climate
 - The Road to Recovery: Improving the Investment Climate in Indonesia 2005
 - Sri Lanka: Improving the Rural and Urban Investment Climate 2005

OLD MONOGRAPH SERIES

(Available through ADB Office of External Relations; Free of charge)

EDRC REPORT SERIES (ER)

No. 1	ASEAN and the Asian Development Bank —Seiji Naya, April 1982		—Pradumna B. Rana and J. Malcolm Dowling, Jr., December 1983
No. 2	Development Issues for the Developing East and Southeast Asian Countries and International Cooperation	No. 22	Effects of External Shocks on the Balance of Payments, Policy Responses, and Debt Problems of Asian Developing Countries
No. 3	—Seiji Naya and Graham Abbott, April 1982 Aid, Savings, and Growth in the Asian Region —J. Malcolm Dowling and Ulrich Hiemenz, April 1982	No. 23	—Seiji Naya, December 1983 Changing Trade Patterns and Policy Issues: The Prospects for East and Southeast Asian Developing Countries
No. 4	Development-oriented Foreign Investment and the Role of ADB —Kiyoshi Kojima, April 1982	No. 24	—Seiji Naya and Ulrich Hiemenz, February 1984 Small-Scale Industries in Asian Economic Development: Problems and Prospects
No. 5	The Multilateral Development Banks and the International Economy's Missing Public Sector	No. 25	—Seiji Naya, February 1984 A Study on the External Debt Indicators Applying Logit Analysis
No. 6	-John Lewis, June 1982 Notes on External Debt of DMCs -Evelyn Go, July 1982	No. 26	—Jungsoo Lee and Clarita Barretto, February 1984 Alternatives to Institutional Credit Programs in the Agricultural Sector of Low-Income
No. 7	Grant Element in Bank Loans —Dal Hyun Kim, July 1982		Countries —Jennifer Sour, March 1984
No. 8	Shadow Exchange Rates and Standard Conversion Factors in Project Evaluation	No. 27	Economic Scene in Asia and Its Special Features -Kedar N. Kohli, November 1984
No. 9	—Peter Warr, September 1982 Small and Medium-Scale Manufacturing Establishments in ASEAN Countries: Perspectives and Policy Issues	No. 28	The Effect of Terms of Trade Changes on the Balance of Payments and Real National Income of Asian Developing Countries —Jungsoo Lee and Lutgarda Labios, January 1985
	—Mathias Bruch and Ülrich Hiemenz, January 1983	No. 29	Cause and Effect in the World Sugar Market: Some Empirical Findings 1951-1982
No. 10	A Note on the Third Ministerial Meeting of GATT —Jungsoo Lee, January 1983	No. 30	Yoshihiro Iwasaki, February 1985 Sources of Balance of Payments Problem
No. 11	Macroeconomic Forecasts for the Republic of China, Hong Kong, and Republic of Korea —J.M. Dowling, January 1983	No. 31	in the 1970s: The Asian Experience —Pradumna Rana, February 1985 India's Manufactured Exports: An Analysis
No. 12	ASEAN: Economic Situation and Prospects —Seiji Naya, March 1983	110. 01	of Supply Sectors —Ifzal Ali, February 1985
No. 13	The Future Prospects for the Developing Countries of Asia —Seiji Naya, March 1983	No. 32	Meeting Basic Human Needs in Asian Developing Countries —Jungsoo Lee and Emma Banaria, March 1985
No. 14	Energy and Structural Change in the Asia- Pacific Region, Summary of the Thirteenth Pacific Trade and Development Conference —Seiji Naya, March 1983	No. 33	The Impact of Foreign Capital Inflow on Investment and Economic Growth in Developing Asia —Evelyn Go, May 1985
No. 15	A Survey of Empirical Studies on Demand for Electricity with Special Emphasis on Price Elasticity of Demand —Wisarn Pupphavesa, June 1983	No. 34	The Climate for Energy Development in the Pacific and Asian Region: Priorities and Perspectives —V.V. Desai, April 1986
No. 16	Determinants of Paddy Production in Indonesia: 1972-1981–A Simultaneous Equation Model Approach —T.K. Jayaraman, June 1983	No. 35	Impact of Appreciation of the Yen on Developing Member Countries of the Bank —Jungsoo Lee, Pradumna Rana, and Ifzal Ali, May 1986
No. 17	The Philippine Economy: Economic Forecasts for 1983 and 1984 —J.M. Dowling, E. Go, and C.N. Castillo, June	No. 36	Smuggling and Domestic Economic Policies in Developing Countries —A.H.M.N. Chowdhury, October 1986
No. 18	1983 Economic Forecast for Indonesia —J.M. Dowling, H.Y. Kim, Y.K. Wang,	No. 37	Public Investment Criteria: Economic Internal Rate of Return and Equalizing Discount Rate —Ifzal Ali, November 1986
No. 19	and C.N. Castillo, June 1983 Relative External Debt Situation of Asian Developing Countries: An Application of Ranking Method	No. 38 No. 39	Review of the Theory of Neoclassical Political Economy: An Application to Trade Policies —M.G. Quibria, December 1986 Factors Influencing the Choice of Location:
No. 20	—Jungsoo Lee, June 1983 New Evidence on Yields, Fertilizer Application, and Prices in Asian Rice Production	No. 40	Local and Foreign Firms in the Philippines —E.M. Pernia and A.N. Herrin, February 1987 A Demographic Perspective on Developing
No. 21	—William James and Teresita Ramirez, July 1983 Inflationary Effects of Exchange Rate Changes in Nine Asian LDCs		Asia and Its Relevance to the Bank —E.M. Pernia, May 1987

No. 41	Emerging Issues in Asia and Social Cost Benefit Analysis	No. 55	Financial Sector and Economic Development: A Survey
No. 42	 —I. Ali, September 1988 Shifting Revealed Comparative Advantage: Experiences of Asian and Pacific Developing Countries —P.B. Rana, November 1988 	No. 56	—Jungsoo Lee, September 1991 A Framework for Justifying Bank-Assisted Education Projects in Asia: A Review of the Socioeconomic Analysis and Identification of Areas of Improvement
No. 43	Agricultural Price Policy in Asia: Issues and Areas of Reforms —I. Ali, November 1988	No. 57	—Etienne Van De Walle, February 1992 Medium-term Growth-Stabilization Relationship in Asian Developing Countries
No. 44	Service Trade and Asian Developing Economies —M.G. Quibria, October 1989		and Some Policy Considerations —Yun-Hwan Kim, February 1993
No. 45	A Review of the Economic Analysis of Power Projects in Asia and Identification of Areas of Improvement	No. 58	Urbanization, Population Distribution, and Economic Development in Asia —Ernesto M. Pernia, February 1993
No. 46	 —I. Ali, November 1989 Growth Perspective and Challenges for Asia: Areas for Policy Review and Research 	No. 59	The Need for Fiscal Consolidation in Nepal: The Results of a Simulation —Filippo di Mauro and Ronald Antonio Butiong,
	—I. Ali, November 1989		July 1993
No. 47	An Approach to Estimating the Poverty Alleviation Impact of an Agricultural Project	No. 60	A Computable General Equilibrium Model of Nepal
No. 48	—I. Ali, January 1990 Economic Growth Performance of Indonesia,		—Timothy Buehrer and Filippo di Mauro, October 1993
110. 40	the Philippines, and Thailand:	No. 61	The Role of Government in Export Expansion
	The Human Resource Dimension	1,0, 01	in the Republic of Korea: A Revisit
	—E.M. Pernia, January 1990		—Yun-Hwan Kim, February 1994
No. 49	Foreign Exchange and Fiscal Impact of a Project: A Methodological Framework for Estimation	No. 62	Rural Reforms, Structural Change, and Agricultural Growth in
	—I. Ali, February 1990		the People's Republic of China
No. 50	Public Investment Criteria: Financial		—Bo Lin, August 1994
	and Economic Internal Rates of Return	No. 63	Incentives and Regulation for Pollution Abatement
No. 51	—I. Ali, April 1990 Evaluation of Water Supply Projects:		with an Application to Waste Water Treatment —Sudipto Mundle, U. Shankar, and Shekhar
110. 51	An Economic Framework		Mehta, October 1995
	—Arlene M. Tadle, June 1990	No. 64	Saving Transitions in Southeast Asia
No. 52	Interrelationship Between Shadow Prices, Project		—Frank Harrigan, February 1996
	Investment, and Policy Reforms:	No. 65	Total Factor Productivity Growth in East Asia:
	An Analytical Framework		A Critical Survey
	—I. Ali, November 1990	37 00	—Jesus Felipe, September 1997
No. 53	Issues in Assessing the Impact of Project	No. 66	Foreign Direct Investment in Pakistan:
	and Sector Adjustment Lending —I. Ali, December 1990		Policy Issues and Operational Implications —Ashfaque H. Khan and Yun-Hwan Kim, July
No. 54	Some Aspects of Urbanization		-Ashjaque II. Khan ana Tun-Hwan Kim, Suiy 1999
110. 01	and the Environment in Southeast Asia	No. 67	Fiscal Policy, Income Distribution and Growth
	—Ernesto M. Pernia, January 1991		—Sailesh K. Jha, November 1999

ECONOMIC STAFF PAPERS (ES)

No.		International Reserves: Factors Determining Needs and Adequacy —Evelyn Go, May 1981 Domestic Savings in Selected Developing Asian Countries	No. 8	Perspectives for the Coming Decade —Ulrich Hiemenz, March 1982 Petrodollar Recycling 1973-1980. Part 1: Regional Adjustments and the World Economy
No.	3	—Basil Moore, assisted by A.H.M. Nuruddin Chowdhury, September 1981 Changes in Consumption, Imports and Exports of Oil Since 1973: A Preliminary Survey of the Developing Member Countries	No. 9	—Burnham Campbell, April 1982 Developing Asia: The Importance of Domestic Policies —Economics Office Staff under the direction of Seiji Naya, May 1982
No.	4	of the Asian Development Bank —Dal Hyun Kim and Graham Abbott, September 1981 By-Passed Areas, Regional Inequalities,	No. 10	Financial Development and Household Savings: Issues in Domestic Resource Mobilization in Asian Developing Countries —Wan-Soon Kim, July 1982
INO.	4	and Development Policies in Selected Southeast Asian Countries William James, October 1981	No. 11	Wan-Soon Kim, July 1982 Industrial Development: Role of Specialized Financial Institutions Kedar N. Kohli, August 1982
No.	5	Asian Agriculture and Economic Development —William James, March 1982	No. 12	Petrodollar Recycling 1973-1980. Part II: Debt Problems and an Evaluation
No.	6	Inflation in Developing Member Countries: An Analysis of Recent Trends —A.H.M. Nuruddin Chowdhury and J. Malcolm	No. 13	of Suggested Remedies —Burnham Campbell, September 1982 Credit Rationing, Rural Savings, and Financial
No.	7	Dowling, March 1982 Industrial Growth and Employment in Developing Asian Countries: Issues and		Policy in Developing Countries —William James, September 1982

Small and Medium-Scale Manufacturing -M.G. Quibria, October 1987 No. 14 Establishments in ASEAN Countries: No. 39 Domestic Adjustment to External Shocks Perspectives and Policy Issues in Developing Asia —Jungsoo Lee, October 1987 -Mathias Bruch and Ulrich Hiemenz, March 1983 No. 15 Income Distribution and Economic No. 40 Improving Domestic Resource Mobilization Growth in Developing Asian Countries through Financial Development: Indonesia J. Malcolm Dowling and David Soo, March 1983 —Philip Erquiaga, November 1987 Long-Run Debt-Servicing Capacity of Recent Trends and Issues on Foreign Direct No. 16 No. 41 Asian Developing Countries: An Application Investment in Asian and Pacific Developing of Critical Interest Rate Approach Countries —Jungsoo Lee, June 1983 —P.B. Rana, March 1988 No. 17 External Shocks, Energy Policy, Manufactured Exports from the Philippines: No. 42 and Macroeconomic Performance of Asian A Sector Profile and an Agenda for Reform Developing Countries: A Policy Analysis —I. Ali, September 1988 -William James, July 1983 A Framework for Evaluating the Economic No. 43 No. 18 The Impact of the Current Exchange Rate Benefits of Power Projects System on Trade and Inflation of Selected —I. Ali, August 1989 Promotion of Manufactured Exports in Pakistan Developing Member Countries No. 44 —Pradumna Rana, September 1983 —Jungsoo Lee and Yoshihiro Iwasaki, September Asian Agriculture in Transition: Key Policy Issues 1989 No. 19 -William James, September 1983 No. 45 Education and Labor Markets in Indonesia: No. 20 The Transition to an Industrial Economy A Sector Survey -Ernesto M. Pernia and David N. Wilson, in Monsoon Asia -Harry T. Oshima, October 1983 September 1989 The Significance of Off-Farm Employment Industrial Technology Capabilities No. 21 No. 46 and Incomes in Post-War East Asian Growth and Policies in Selected ADCs —Harry T. Oshima, January 1984 —Hiroshi Kakazu, June 1990 No. 22 Income Distribution and Poverty in Selected No. 47 Designing Strategies and Policies Asian Countries for Managing Structural Change in Asia -John Malcolm Dowling, Jr., November 1984 —Ifzal Ali, June 1990 No. 23 ASEAN Economies and ASEAN Economic No. 48 The Completion of the Single European Community Market in 1992: A Tentative Assessment of its Cooperation —Narongchai Akrasanee, November 1984 Impact on Asian Developing Countries Economic Analysis of Power Projects -J.P. Verbiest and Min Tang, June 1991 No. 24 Economic Analysis of Investment in Power Systems —Nitin Desai, January 1985 No. 49 No. 25 Exports and Economic Growth in the Asian Region —Ifzal Ali, June 1991 —Pradumna Rana, February 1985 No. 50 External Finance and the Role of Multilateral Patterns of External Financing of DMCs No. 26 Financial Institutions in South Asia: —E. Go, May 1985 Changing Patterns, Prospects, and Challenges No. 27 Industrial Technology Development —Jungsoo Lee, November 1991 the Republic of Korea No. 51 The Gender and Poverty Nexus: Issues and —S.Y. Lo. July 1985 Policies Risk Analysis and Project Selection: No. 28 —M.G. Quibria, November 1993 A Review of Practical Issues No. 52 The Role of the State in Economic Development: Theory, the East Asian Experience, —J.K. Johnson, August 1985 No. 29 Rice in Indonesia: Price Policy and Comparative and the Malaysian Case —Jason Brown, December 1993 Advantage The Economic Benefits of Potable Water Supply —I. Ali, January 1986 No. 53 No. 30 Effects of Foreign Capital Inflows Projects to Households in Developing Countries on Developing Countries of Asia —Dale Whittington and Venkateswarlu Swarna, -Jungsoo Lee, Pradumna B. Rana, and Yoshihiro January 1994 Iwasaki, April 1986 Growth Triangles: Conceptual Issues No. 54 Economic Analysis of the Environmental No. 31 and Operational Problems Impacts of Development Projects -Min Tang and Myo Thant, February 1994 —John A. Dixon et al., EAPI, East-West Center, The Emerging Global Trading Environment No. 55 August 1986 and Developing Asia Science and Technology for Development: No. 32 -Arvind Panagariya, M.G. Quibria, and Narhari Role of the Bank Rao, July 1996 -Kedar N. Kohli and Ifzal Ali, November 1986 No. 56 Aspects of Urban Water and Sanitation in Satellite Remote Sensing in the Asian No. 33 the Context of Rapid Urbanization in and Pacific Region Developing Asia —Mohan Sundara Rajan, December 1986 -Ernesto M. Pernia and Stella LF. Alabastro, No. 34 Changes in the Export Patterns of Asian and September 1997 Pacific Developing Countries: An Empirical Challenges for Asia's Trade and Environment No. 57 —Douglas H. Brooks, January 1998 —Pradumna B. Rana, January 1987 No. 58 Economic Analysis of Health Sector Projects-No. 35 Agricultural Price Policy in Nepal A Review of Issues, Methods, and Approaches -Gerald C. Nelson, March 1987 —Ramesh Adhikari, Paul Gertler, and Anneli No. 36 Implications of Falling Primary Commodity Lagman, March 1999 Prices for Agricultural Strategy in the Philippines No. 59 The Asian Crisis: An Alternate View —Ifzal Ali, September 1987 —Rajiv Kumar and Bibek Debroy, July 1999 No. 37 Determining Irrigation Charges: A Framework No. 60 Social Consequences of the Financial Crisis in —Prabhakar B. Ghate, October 1987

—James C. Knowles, Ernesto M. Pernia, and Mary

Racelis, November 1999

No. 38

The Role of Fertilizer Subsidies in Agricultural

Production: A Review of Select Issues

OCCASIONAL PAPERS (OP)

No. 1	Poverty in the People's Republic of China:	No. 12	Managing Development through
	Recent Developments and Scope		Institution Building
	for Bank Assistance		— Hilton L. Root, October 1995
	-K.H. Moinuddin, November 1992	No. 13	Growth, Structural Change, and Optimal
No. 2	The Eastern Islands of Indonesia: An Overview		Poverty Interventions
	of Development Needs and Potential		—Shiladitya Chatterjee, November 1995
	—Brien K. Parkinson, January 1993	No. 14	Private Investment and Macroeconomic
No. 3	Rural Institutional Finance in Bangladesh		Environment in the South Pacific Island
	and Nepal: Review and Agenda for Reforms		Countries: A Cross-Country Analysis
	—A.H.M.N. Chowdhury and Marcelia C. Garcia,		—T.K. Jayaraman, October 1996
	November 1993	No. 15	The Rural-Urban Transition in Viet Nam:
No. 4	Fiscal Deficits and Current Account Imbalances		Some Selected Issues
	of the South Pacific Countries:		—Sudipto Mundle and Brian Van Arkadie, October
	A Case Study of Vanuatu		1997
	—T.K. Jayaraman, December 1993	No. 16	A New Approach to Setting the Future
No. 5	Reforms in the Transitional Economies of Asia		Transport Agenda
	—Pradumna B. Rana, December 1993		—Roger Allport, Geoff Key, and Charles Melhuish,
No. 6	Environmental Challenges in the People's Republic		June 1998
	of China and Scope for Bank Assistance	No. 17	Adjustment and Distribution:
	—Elisabetta Capannelli and Omkar L. Shrestha,		The Indian Experience
	December 1993		—Sudipto Mundle and V.B. Tulasidhar, June 1998
No. 7	Sustainable Development Environment	No. 18	Tax Reforms in Viet Nam: A Selective Analysis
	and Poverty Nexus		—Sudipto Mundle, December 1998
	-K.F. Jalal, December 1993	No. 19	Surges and Volatility of Private Capital Flows to
No. 8	Intermediate Services and Economic		Asian Developing Countries: Implications
	Development: The Malaysian Example		for Multilateral Development Banks
	—Sutanu Behuria and Rahul Khullar, May 1994		—Pradumna B. Rana, December 1998
No. 9	Interest Rate Deregulation: A Brief Survey	No. 20	The Millennium Round and the Asian Economies:
	of the Policy Issues and the Asian Experience		An Introduction
	—Carlos J. Glower, July 1994		—Dilip K. Das, October 1999
No. 10	Some Aspects of Land Administration	No. 21	Occupational Segregation and the Gender
	in Indonesia: Implications for Bank Operations		Earnings Gap
	—Sutanu Behuria, July 1994		—Joseph E. Zveglich, Jr. and Yana van der Meulen
No. 11	Demographic and Socioeconomic Determinants		Rodgers, December 1999
	of Contraceptive Use among Urban Women in	No. 22	Information Technology: Next Locomotive of
	the Melanesian Countries in the South Pacific:		Growth?
	A Case Study of Port Vila Town in Vanuatu		—Dilip K. Das, June 2000
	—T.K. Jayaraman, February 1995		•
	, ,		

STATISTICAL REPORT SERIES (SR)

No. 1	Estimates of the Total External Debt of the Developing Member Countries of ADB: 1981-1983 —I.P. David, September 1984	No. 8	Study of GNP Measurement Issues in the South Pacific Developing Member Countries. Part II: Factors Affecting Intercountry Comparability of Per Capita GNP
No. 2	Multivariate Statistical and Graphical Classification Techniques Applied to the Problem of Grouping Countries —I.P. David and D.S. Maligalig, March 1985	No. 9	—P. Hodgkinson, October 1986 Survey of the External Debt Situation in Asian Developing Countries, 1985 —Jungsoo Lee and I.P. David, April 1987
No. 3	Gross National Product (GNP) Measurement Issues in South Pacific Developing Member Countries of ADB	No. 10	A Survey of the External Debt Situation in Asian Developing Countries, 1986 — Jungsoo Lee and I.P. David, April 1988
No. 4	—S.G. Tiwari, September 1985 Estimates of Comparable Savings in Selected DMCs	No. 11	Changing Pattern of Financial Flows to Asian and Pacific Developing Countries —Jungsoo Lee and I.P. David, March 1989
No. 5	—Hananto Sigit, December 1985 Keeping Sample Survey Design and Analysis Simple	No. 12	The State of Agricultural Statistics in Southeast Asia —I.P. David, March 1989
No. 6	 —I.P. David, December 1985 External Debt Situation in Asian Developing Countries —I.P. David and Jungsoo Lee, March 1986 	No. 13	A Survey of the External Debt Situation in Asian and Pacific Developing Countries: 1987-1988
No. 7	Study of GNP Measurement Issues in the South Pacific Developing Member Countries. Part I: Existing National Accounts	No. 14	—Jungsoo Lee and I.P. David, July 1989 A Survey of the External Debt Situation in Asian and Pacific Developing Countries: 1988-1989 —Jungsoo Lee, May 1990
	of SPDMCs-Analysis of Methodology and Application of SNA Concepts —P. Hodgkinson, October 1986	No. 15	A Survey of the External Debt Situation in Asian and Pacific Developing Countries: 1989- 1992

-Min Tang, June 1991

No. 16 Recent Trends and Prospects of External Debt Situation and Financial Flows to Asian and Pacific Developing Countries —Min Tang and Aludia Pardo, June 1992

No. 17 Purchasing Power Parity in Asian Developing Countries: A Co-Integration Test No. 18 Capital Flows to Asian and Pacific Developing
Countries: Recent Trends and Future Prospects
—Min Tang and James Villafuerte, October 1995

SPECIAL STUDIES, CO-PUBLISHED

(Available commercially through Oxford University Press Offices, Edward Elgar Publishing, and Palgrave MacMillan)

FROM OXFORD UNIVERSITY PRESS:

Oxford University Press (China) Ltd 18th Floor, Warwick House East Taikoo Place, 979 King's Road Quarry Bay, Hong Kong Tel (852) 2516 3222 Fax (852) 2565 8491

E-mail: webmaster@oupchina.com.hk

Web: www.oupchina.com.hk

 Informal Finance: Some Findings from Asia Prabhu Ghate et. al., 1992 \$15.00 (paperback)

 Mongolia: A Centrally Planned Economy in Transition
 Asian Development Bank, 1992
 \$15.00 (paperback)

3. Rural Poverty in Asia, Priority Issues and Policy Options

Edited by M.G. Quibria, 1994 \$25.00 (paperback)

Growth Triangles in Asia: A New Approach
to Regional Economic Cooperation
Edited by Myo Thant, Min Tang, and Hiroshi Kakazu
1st ed., 1994
\$36.00 (hardbound)
Revised ed., 1998
\$55.00 (hardbound)

 Urban Poverty in Asia: A Survey of Critical Issues *Edited by Ernesto Pernia*, 1994 \$18.00 (paperback)

6. Critical Issues in Asian Development:
Theories, Experiences, and Policies
Edited by M.G. Quibria, 1995
\$15.00 (paperback)
\$36.00 (hardbound)

 Financial Sector Development in Asia Edited by Shahid N. Zahid, 1995 \$50.00 (hardbound)

8. Financial Sector Development in Asia: Country Studies

Edited by Shahid N. Zahid, 1995

\$55.00 (hardbound)

9. Fiscal Management and Economic Reform in the People's Republic of China Christine P.W. Wong, Christopher Heady, and Wing T. Woo, 1995 \$15.00 (paperback)

10. From Centrally Planned to Market Economies: The Asian Approach

Edited by Pradumna B. Rana and Naved Hamid, 1995 Vol. 1: Overview

\$36.00 (hardbound)

Vol. 2: People's Republic of China and Mongolia \$50.00 (hardbound)

Vol. 3: Lao PDR, Myanmar, and Viet Nam \$50.00 (hardbound)

11. Current Issues in Economic Development:
An Asian Perspective

Edited by M.G. Quibria and J. Malcolm Dowling, 1996 \$50.00 (hardbound)

12. The Bangladesh Economy in Transition Edited by M.G. Quibria, 1997 \$20.00 (hardbound)

 The Global Trading System and Developing Asia *Edited by Arvind Panagariya, M.G. Quibria,* and Narhari Rao, 1997 \$55.00 (hardbound)

 Social Sector Issues in Transitional Economies of Asia *Edited by Douglas H. Brooks and Myo Thant, 1998* \$25.00 (paperback) \$55.00 (hardbound)

 Intergovernmental Fiscal Transfers in Asia: Current Practice and Challenges for the Future Edited by Yun-Hwan Kim and Paul Smoke, 2003 \$15.00 (paperback)

 Local Government Finance and Bond Markets Edited by Yun-Hwan Kim, 2003 \$15.00 (paperback)

FROM EDWARD ELGAR:

Marston Book Services Limited PO Box 269, Abingdon Oxon OX14 4YN, United Kingdom Tel +44 1235 465500 Fax +44 1235 465555 Email: direct.order@marston.co.uk

Web: www.marston.co.uk

 Reducing Poverty in Asia: Emerging Issues in Growth, Targeting, and Measurement Edited by Christopher M. Edmonds, 2003

FROM PALGRAVE MACMILLAN:

Palgrave Macmillan Ltd Houndmills, Basingstoke Hampshire RG21 6XS, United Kingdom Tel: +44 (0)1256 329242

 $\begin{array}{lll} {\rm Fax:} \ +44 \ (0)1256 \ 479476 \\ {\rm Email:} \ orders@palgrave.com \\ {\rm Web:} \ www.palgrave.com/home/ \end{array}$

 Labor Markets in Asia: Issues and Perspectives Edited by Jesus Felipe and Rana Hasan, 2006

 Competition Policy and Development in Asia Edited by Douglas H. Brooks and Simon Evenett, 2005

3. Managing FDI in a Globalizing Economy Asian Experiences

Edited by Douglas H. Brooks and Hal Hill, 2004

 Poverty, Growth, and Institutions in Developing Asia Edited by Ernesto M. Pernia and Anil B. Deolalikar, 2003

SPECIAL STUDIES, IN-HOUSE

(Available commercially through ADB Office of External Relations)

Rural Poverty in Developing Asia

Edited by M.G. Quibria

- Vol. 1: Bangladesh, India, and Sri Lanka, 1994 \$35.00 (paperback)
- Vol. 2: Indonesia, Republic of Korea, Philippines, and Thailand, 1996 \$35.00 (paperback)
- Gender Indicators of Developing Asian and Pacific Countries

Asian Development Bank, 1993 \$25.00 (paperback)

- 3. External Shocks and Policy Adjustments: Lessons from the Gulf Crisis
 - Edited by Naved Hamid and Shahid N. Zahid, 1995 \$15.00 (paperback)
- 4. Indonesia-Malaysia-Thailand Growth Triangle: Theory to Practice Edited by Myo Thant and Min Tang, 1996 \$15.00 (paperback)
- Emerging Asia: Changes and Challenges Asian Development Bank, 1997 \$30.00 (paperback)
- 6. Asian Exports Edited by Dilip Das, 1999 \$35.00 (paperback) \$55.00 (hardbound)
- Development of Environment Statistics in Developing Asian and Pacific Countries Asian Development Bank, 1999 \$30.00 (paperback)
- 8. Mortgage-Backed Securities Markets in Asia Edited by S.Ghon Rhee & Yutaka Shimomoto, 1999 \$35.00 (paperback)
- Rising to the Challenge in Asia: A Study of Financial Markets

Asian Development Bank

- Vol. 1: An Overview, 2000 \$20.00 (paperback)
- Vol. 2: Special Issues, 1999 \$15.00 (paperback)
- Vol. 3: Sound Practices, 2000 \$25.00 (paperback)
- Vol. 4: People's Republic of China, 1999 \$20.00 (paperback)
- Vol. 5: India, 1999 \$30.00 (paperback)
- Vol. 6: Indonesia, 1999 \$30.00 (paperback)
- Vol. 7: Republic of Korea, 1999 \$30.00 (paperback)
- Vol. 8: Malaysia, 1999 \$20.00 (paperback)
- Vol. 9: Pakistan, 1999 \$30.00 (paperback)
- Vol. 10: Philippines, 1999 \$30.00 (paperback)
- Vol. 11: Thailand, 1999 \$30.00 (paperback)
- Vol. 12: Socialist Republic of Viet Nam, 1999 \$30.00 (paperback)
- 10. Corporate Governance and Finance in East Asia: A Study of Indonesia, Republic of Korea, Malaysia, Philippines and Thailand
 - J. Zhuang, David Edwards, D. Webb, & Ma. Virginita Capulong
 - Vol. 1: A Consolidated Report, 2000 \$10.00 (paperback)
 - Vol. 2: Country Studies, 2001 \$15.00 (paperback)

11. Financial Management and Governance Issues Asian Development Bank, 2000

Cambodia \$10.00 (paperback)

People's Republic of China \$10.00 (paperback)

Mongolia \$10.00 (paperback)

Pakistan \$10.00 (paperback)

Papua New Guinea \$10.00 (paperback)

Uzbekistan \$10.00 (paperback)

Viet Nam \$10.00 (paperback)

Selected Developing Member Countries \$10.00 (paperback)

- Government Bond Market Development in Asia Edited by Yun-Hwan Kim, 2001
 - \$25.00 (paperback)
- 13. Intergovernmental Fiscal Transfers in Asia: Current Practice and Challenges for the Future Edited by Paul Smoke and Yun-Hwan Kim, 2002 \$15.00 (paperback)
- 14. Guidelines for the Economic Analysis of Projects Asian Development Bank, 1997 \$10.00 (paperback)
- 15. Guidelines for the Economic Analysis of Telecommunications Projects Asian Development Bank, 1997 $$10.00\ (paperback)$
- Handbook for the Economic Analysis of Water Supply Projects Asian Development Bank, 1999 \$10.00 (hardbound)
- 17. Handbook for the Economic Analysis of Health Sector Projects Asian Development Bank, 2000 \$10.00 (paperback)
- Handbook for Integrating Povery Impact Assessment in the Economic Analysis of Projects Asian Development Bank, 2001 \$10.00 (paperback)
- Handbook for Integrating Risk Analysis in the Economic Analysis of Projects Asian Development Bank, 2002 \$10.00 (paperback)
- Handbook on Environment Statistics Asian Development Bank, 2002 \$10.00 (hardback)
- 21. Defining an Agenda for Poverty Reduction, Volume 1 Edited by Christopher Edmonds and Sara Medina, 2002 \$15.00 (paperback)
- Defining an Agenda for Poverty Reduction, Volume 2 Edited by Isabel Ortiz, 2002 \$15.00 (paperback)
- Economic Analysis of Policy-based Operations: Key Dimensions Asian Development Bank, 2003

\$10.00 (paperback)

About the Paper

The ongoing slowdown in the economy of the United States (US) has sparked increasing concerns over the short-term growth prospect of East Asia. Using the Oxford Economics' Global Model, Cyn-Young Park examines the possible impacts on East Asia of a sharper and longer US slowdown than is currently anticipated in the *Asian Development Outlook 2007*. The simulation results suggest that a US slowdown on its own would not meaningfully derail East Asia's strong growth. However, in case of significant spillovers from the US slowdown through financial instability and a hard landing in investments in the People's Republic of China, different growth stories of East Asia may unfold.

About the Asian Development Bank

The work of the Asian Development Bank (ADB) is aimed at improving the welfare of the people in Asia and the Pacific, particularly the 1.9 billion who live on less than \$2 a day. Despite many success stories, Asia and the Pacific remains home to two thirds of the world's poor. ADB is a multilateral development finance institution owned by 67 members, 48 from the region and 19 from other parts of the globe. ADB's vision is a region free of poverty. Its mission is to help its developing member countries reduce poverty and improve the quality of life of their citizens.

ADB's main instruments for providing help to its developing member countries are policy dialogue, loans, technical assistance, grants, guarantees, and equity investments. ADB's annual lending volume is typically about \$6 billion, with technical assistance usually totaling about \$180 million a year.

ADB's headquarters is in Manila. It has 26 offices around the world and has more than 2,000 employees from over 50 countries.

